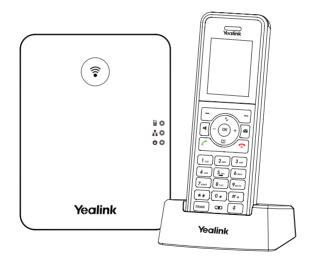
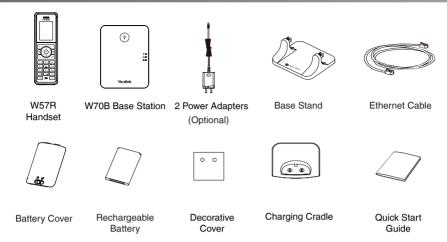


DECT IP Phone W77P&W57R



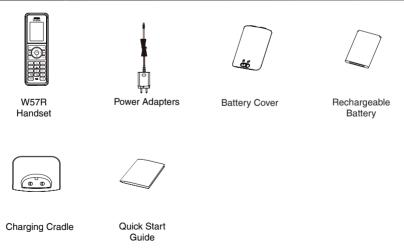
Quick Start Guide (V1.0)

W77P Package Contents



Note: Yealink W77P DECT IP phone consists of one W70B base station and one W57R handset.

W57R Package Contents



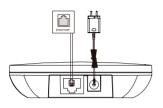
Note: We recommend that you use the accessories provided or approved by Yealink.

The use of unapproved third-party accessories may result in reduced performance.

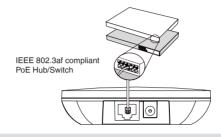
Assembling the DECT Phone

1. Connect the base station power and the network using method a or method b.

a. AC Power Option



b. PoE (Power over Ethernet) Option

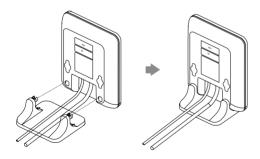


Note

- If you choose method a, use Yealink supplied power adapter (5V/0.6A). A third-party power adapter may
 damage the base station.
- If you choose method b, you do not need to connect the power adapter. Make sure the hub/switch is PoEcompliant.

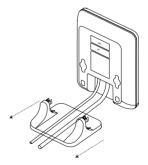
2a. (Desktop Installation) Attach and remove the base stand.

Attach the Base Stand



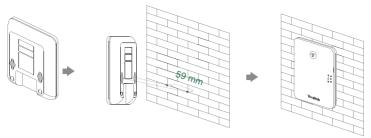
Align the snap-fits with the corresponding holes and push forward, snapping them into the holes.

Remove the Base Stand

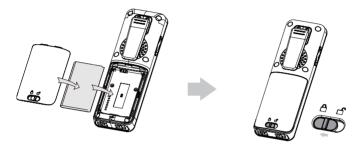


Remove the snap-fits from the holes horizontally.

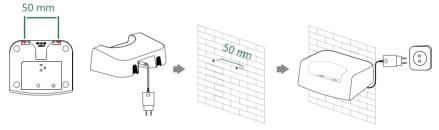
2b. (Wall-Mount Installation) Attach the base station.



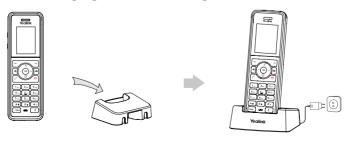
3. Insert the battery into the handset.



4. (Optional) Mount the charging cradle to the wall.



5. Connect the charging cradle and charge the handset.



Note:

- Use Yealink-supplied power adapter (5V/0.6A). A third-party power adapter may damage the handset.
- · Check the charging status on the top-right corner of the LCD screen.

Getting Started

Handset Registration

You can register up to 10 handsets to one W70B base station. Each handset can be registered to 4 different base stations.

When the handset LCD screen prompts "Unregistered!", long press
on the base station till the registration LED indicator flashes.

There are two methods to register a new handset:

Easy Registration:

1. Press the **Reg** soft key on the handset to register quickly.

Normal Registration:

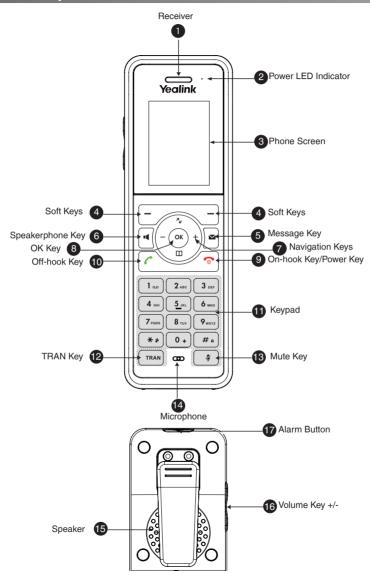
- 1. Press the **OK** soft key on the handset, and then select **Register Handset**.
- 2. Select the desired base station and then press the **OK** soft key. The handset begins searching the base station.
- 3. Press the **OK** soft key after searching a base station successfully.
- 4.Enter the base station PIN (default: 0000), and then press the **Done** soft key to complete the registration.

To register to multiple base stations, press **OK** to enter the main menu, and select **Settings->Registration->Register Handset**, then repeat steps 2-4.

Note:

- If the handset is registered to the base station successfully, the handset LCD screen prompts "Handset Subscribed" and "Base NO." (the last 4 characters indicate the base station's MAC address).
- If the handset LCD screen prompts "Searching for Base", check that your base station is powered on.

Hardware Component Instructions



Declaration of Conformity

YEALINK(XIAMEN) NETWORK TECHNOLOGY CO.,LTD YEALINK (XIAMEN) NETWORK TECHNOLOG Address: 309, 3rd Floor, No.16, Yun Ding North Road, Huli District, Xiamen City, Fujian, P.R. China CE DATE: 20th / June/2021 declare that the product

Type: DECT IP Base Station Model: W70B meets the essential requirements and other relevant provisions according to the following EC directive Directive: 2014/30/EU, 2014/35/EU.RED 2014/53/EII:

Article 3.1 a :(protection of the health &the safety of the user) Safety: EN 62368-1:2014+A11:2017 SAR: ETSI EN 50663:2017, EN 62479:2010

Article 3.1 b : (protection requirement with respect to electromagnetic compatibility EMC: EN55032:2015 and EN55032:2015/A11:2020, EN55033:2017.
EN 55035:2017/A11:2020, EN 61000-3-2:2014, EN 61000-3-2:2014 EN 61000-3-3:2013/A1:2019, EN 61000-3-3:2013/A1:2019 EN301489-6 V2.2.1,EN301489-1 V2.2.3

Article 3.2 (effective use of the radio spectrum) Radio: ETSI EN 301406 V2.2.2

Directive 2011/65/EU and (EU)2015/863 of the European Parliament and of the Council of 8 June 2011 and 4 June 2015 on the restriction of the use of certain hazardous substances in electrical and electronic equipment(RoHS 2.0)

Directive 2012/19/EU of the European Parliament and of the Council of 4 July 2012 on Waste

electrical and electronic equipment(WEEE)

Regulation (EC) No.1907/2006 of the European Parliament and of the Council of 18.December.2006 on Registration, Evaluation, Authorization, and Restriction of Chemicals (REACH)

NAME: Huahu Wang DATE: 202 /June/2021 TITLE: Senior Manager



Declaration of Conformity

YEALINK(XIAMEN) NETWORK TECHNOLOGY CO.,LTD

Address: 309, 3rd Floor, No.16, Yun Ding North Road Huli District, Xiamen City, Fujian, P.R. China CE DATE: 20th /May/2022 declare that the product Type: DECT IP Phone Model: W57R

meets the essential requirements and other relevant provisions according to the following EC

Directive: 2014/30/EU. 2014/35/EU.RED 2014/53/EU; The presumption of conformity with the essential requirement is ensure according to

Article 3.1 a :(protection of the health &the safety of the user)

Safety: EN 62368-1:2014+A11:2017 SAR: ETSI EN 50566:2017, EN 50566:2017

Article 3.1 b: (protection requirement with respect to electromagnetic compatibility) EMC: EN55032:2015 and EN55032:2015/A11:2020. EN55035:2017.

EN 55035:2017/A11:2020, EN 61000-3-2:2014, EN 61000-3-2:2014, EN 61000-3-3:2013/A1:2019. EN 61000-3-3:2013/A1:2019 EN301489-6 V2.2.1, EN301489-1 V2.2.3

2 (effective use of the radio spectrum)
Radio: ETSI EN 301406 V2.2.2

Directive 2011/65/EU and (EU)2015/863 of the European Parliament and of the Council of 8 June 2011 and 4 June 2015 on the restriction of the use of certain hazardous substances in electrical and electronic equipment(RoHS 2.0)

Directive 2012/19/EU of the European Parliament and of the Council of 4.July2012 on Waste electrical and electronic equipment(WEEE)

Regulation (EC) No.1907/2006 of the European Parliament and of the Council of

18 December 2006 on Registration, Evaluation, Authorization, and Restriction of Chemicals (REACH)

Hushuwang DATE: 23th /May/2022

TITLE: Senior Manager

Addr. 309, 3rd Floor, No.16, Yun Ding North Road Huli District, Xiamen City, Fujian, RR, China

Tel: +86-592-5702000 Fax: +86-592-5702455

Regulatory Notices

Operating Ambient Temperatures

- Operating temperature: +14 to 122°F (-10 to 50°C)
 Relative humidity: 5% to 90%, noncondensing
- Storage temperature: -22 to +158°E (-30 to +70°C)

Warranty

Our product warranty is limited only to the unit itself, when used normally in accordance with the operating instructions and the system environment. We are not liable for damage or loss resulting from the use of this product, or for any claim from a third party. We are not liable for problems with Yealink device arising from the use of this product, we are not liable for financial damages, lost profits, claims from third parties, etc., arising from the use of this product.

Explanation of the symbols

DC symbol

is the DC voltage symbol



To avoid the potential effects on the environment and human health as a result of the presence of hazardous substances in electrical and electronic equipment, end users of electrical and electronic equipment should understand the meaning of the crossed-out wheeled bin symbol. Do not dispose of

WEEE as unsorted municipal waste and have to collect such WEEE senarately

Restriction of Hazardous Substances Directive (RoHS)

This device complies with the requirements of the EU RoHS Directive. Statements of compliance can be obtained by contacting support@yealink.com

Safety Instructions

Save these instructions. Read these safety instructions before use



Before you install and use the device, read the safety instructions carefully and observe the situation during operation

- During the process of storage, transportation, and operation, please always keep the device dry and FCC Statement clean awaid collision and crash
- ase attempt not to dismantle the device by yourself. In case of any discrepancy, please contact the appointed maintenance center for repair
- . Please refer to the relevant laws and statutes while using the device. Legal rights of others should be respected as well



A Environmental Requirements

- Place the device at a well-ventilated place. Do not expose the device under direct sunlight. . Keep the device dry and free of dusts
- Do not place the device on or near any inflammable or fire-vulnerable object, such as rubber-made Keep the device away from any heat source or bare fire, such as a candle or an electric heater.

Operating Requirements

- Do not let a child operate the device without guidance.
- Do not let a child play with the device or any accessory in case of accidental swallowing.
 Please use the accessories provided or authorized by the manufacturer only.
- . The power supply of the device shall meet the requirements of the input voltage of the device. Please use
- Before plugging or unplugging any cable, make sure that your hands are completely dry. Do not spill liquid of any kind on the product or use the equipment near water, for example, near a
- hathfulb washhowl kitchen sink wet basement or near a swimming pool During a thunderstorm, stop using the device and disconnect if from the power supply. Unplug the power plug and the Asymmetric Digital Subscriber Line (ADSL) twisted pair (the radio frequency cable) to avoid
- . If the device is left unused for a rather long time, disconnect it from the power supply and unplug the • When there is smoke emitted from the device or some abnormal noise or smell, disconnect the device from
- When made is smoke shifted from the device, or some approximation state of the shifted from the device, or some any or some shifted from the shifted from the shifted from the shifted from the Contact the specified maintenance centre for repair.
 Do not insert any object into equipment slots that is not part of the product or auxiliary product.
 Before connecting a catale, connect the grounding cable of the device first. Do not disconnect the grounding cable until the product of the shifted from the shifted f

- you disconnect all other cables

Battery Requirements

- Do not immerse the battery into water, which could short-circuit and damage the battery. Do not expose the battery to an open flame or leave the battery where it could be subjected to extremely
- high temperatures, which could cause the battery to explode
- Do power the handset off before removing the battery.
- Do not try to use the battery for the power supply of any device other than this handset.
 Do not try to use the battery for the power supply of any device other than this handset.
 Do not open or multilate the battery, released electrolyte is corrosive and may cause damage to your eyes
- Use only the rechargeable battery pack delivered with the handset or those rechargeable battery packs expressly recommended by Yealink Defective or exhausted battery should never be disposed of as municipal waste. Return old battery to the

battery supplier, a licensed battery dealer or a designated collection facility

Cleaning Requirements

 Before cleaning the device, disconnect it from the power supply Use a piece of soft, dry and anti-static cloth to clean the device.

Keen the power plug clean and dry

Troubleshooting

The unit cannot supply power to Yealink device. There is a bad connection with the plug.

- Clean the plug with a dry cloth.
 Connect it to another wall outlet.
- The usage environment is out of operating temperature range
- Use in the operating temperature range.
- The cable between the unit and the Yealink device is connected incorrectly. Connect the cable correctly.
- You cannot connect the cable properly
- You may have connected a wrong Yealink device.
- 2. Use the correct power supply
- Some dust, etc., may be in the port.
- 1 Clean the nort
- Contact your dealer or authorized service facility for any further questions

This device complies with part 15 of the ECC Bules. Operation is subject to the following two conditions: (1) this device may not cause harmful interference, and (2) this device must accept any interference received, including interference that may cause undesired operation. Any Changes or modifications not expressly approved by the party responsible for compliance could void the

user's authority to operate the equipment IC Statement

This device complies with Industry Canada's licence-exempt BSSs. Operation is subject to the following two conditions:

- (1) this device may not cause interference; and
- (2) this device must accept any interference, including interference that may cause undesired operation of the daviso CAN ICES 3(B) Le présent appareil est conforme aux CNR d'Industrie Canada applicables aux appareils radio exempts de licence L'exploitation est autorisée aux deux conditions suivantes
- (1) l'appareil ne doit pas produire de brouillage;
- (2) l'utilisateur de l'appareil doit accepter tout brouillage radioélectrique subi, même si le brouillage est susceptible d'en compromettre le fonctionnement.NMB-3(B)

Radiation Exposure Statement

This equipment complies with FCC and IC radiation exposure limits set forth for an uncontrolled environment. This equipment should be installed and operated with minimum distance 20cm between the radiator and your

Cet émetteur ne doit pas être Co-placé ou ne fonctionnant en même temps qu'aucune autre antenne ou émetteur. Cet équipement devrait être installé et actionné avec une distance minimum de 20 centimètres entre le radiateur et votre corns

Contact Information

YEALINK NETWORK TECHNOLOGY CO.,LTD.

309 3rd Floor No 16 Yun Ding North Road, Huli District, Yiamen City Fujian, P.R.C.

YEALINK (EUROPE) NETWORK TECHNOLOGY B.V. xylaan 3127, Atrium Building, 8th floor, 1077ZX Amste

YEALINK (USA) NETWORK TECHNOLOGY CO., LTD.

999 Peachtree Street Suite 2300, Fulton, Atlanta, GA, 30309, USA

Made in China

About Yealink

Yealink (Stock Code: 300628) is a global brand that specializes in video conferencing, voice communications and collaboration solutions with best-in-class quality, innovative technology and user-friendly experience. As one of the best providers in more than 140 countries and regions, Yealink ranks No.1 in the global market share of SIP phone shipments (Global IP Desktop Phone Growth Excellence Leadership Award Report, Frost & Sullivan, 2019).

Technical Support

Visit Yealink WIKI (http://support.yealink.com/) for firmware downloads, product documents, FAQ, and more. For better service, we sincerely recommend you to use Yealink Ticketing system (https://ticket.yealink.com) to submit all your technical issues.





YEALINK(XIAMEN) NETWORK TECHNOLOGY CO.,LTD. Web: www.yealink.com Copyright@2022 YEALINK(XIAMEN) NETWORK TECHNOLOGY CO.,LTD.All rights reserved.